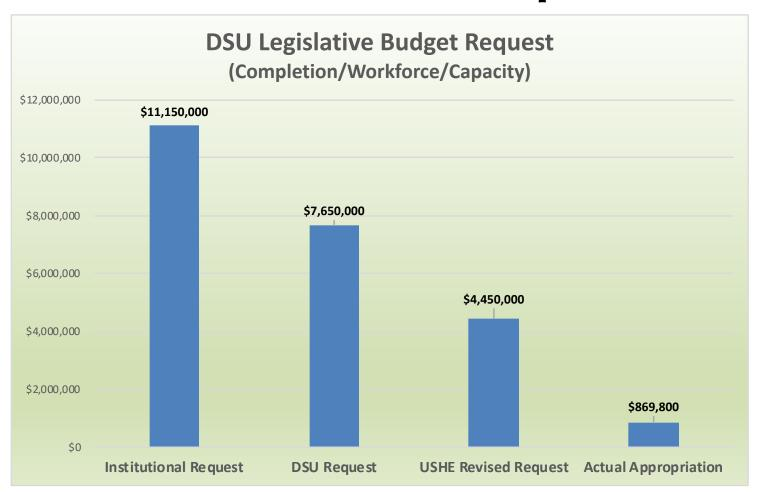
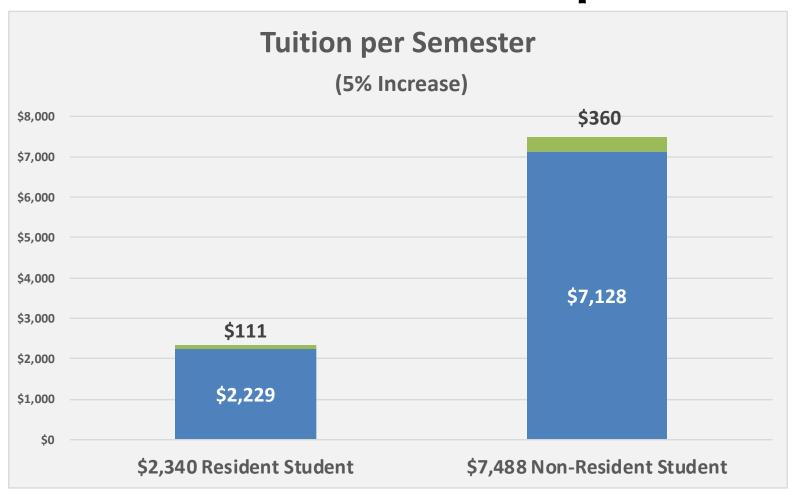
Dixie State University Tuition Increase Proposal

March 28, 2019







• 1% tuition increase generates \$300,000

• 5% increase = **\$1,500,000** ongoing



Use of Funding

State Funding Mandates

- 2.5% Salary Increase \$290,000
- 4.35% Health Insurance Increase \$85,000
- State Risk Premium Increase \$50,000



Use of Funding

NCAA Division I

- \$500,000
- New Student Athlete Scholarships
- \$50,000
- Athletics Academics Administrator
- \$50,000
- Compliance Assistant

Use of Funding

Institutional Funding Mandates

Faculty Rank Advancements \$150,000

New Master's of Athletic Training

- Two new Faculty Positions
- Operating Budget



Use of Funding

Campus Police Personnel

- \$75,000 New Sergeant Position
- Existing Officer Salaries to Benchmarks
- Funding for Reserve Officers

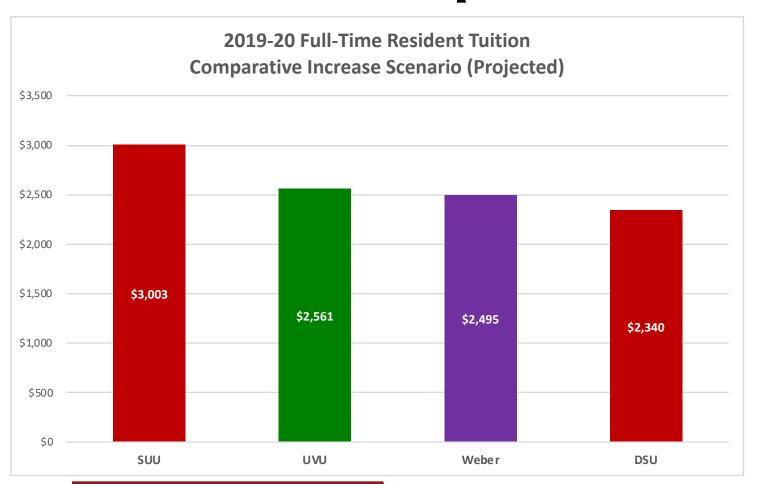


In Summary...

| Description | Amount | % Increase |
|-----------------------------------------------------|-------------|------------|
| 2.5% Base Compensation Increase (25% of Cost) | \$375,000 | 1.25% |
| ISF Institutional Match (State Risk Insurance) | \$50,000 | 0.17% |
| Faculty Rank Advancements | \$150,000 | .50% |
| Division I Athletics (Initial Contribution) | \$600,000 | 2.00% |
| Master's of Athletic Training: Faculty & Operations | \$250,000 | 0.83% |
| Campus Security Personnel | \$75,000 | 0.25% |
| Total | \$1,500,000 | 5.00% |



Tuition Comparisons



Annual Tuition/Fees: Regional Institutions (2018-19 Resident Undergraduate)

- \$10,408 Colorado State University-Pueblo
- \$10,114 Western State Colorado University
- \$9,243 Colorado Mesa University
- \$9,049 Fort Lewis College
- \$7,666 Metropolitan State College of Denver
- \$7,411 Montana Tech, University of Montana
- \$6,618 Lewis-Clark State College
- \$5,956 Montana State University, Northern
- \$5,717 University of Montana, Western
- \$5,438 Nevada State College
- \$5,253 Dixie State University



Annual Tuition/Fees: Peer Institutions (2018-19 Resident Undergraduate)

- \$16,740 Pennsylvania College of Technology
- \$9,615 Southern Oregon University
- \$8,389 SUNY College of Technology at Canton
- \$8,159 Austin Peay State University
- \$7,798 Sonoma State University
- \$7,152 CUNY Medgar Evers College
- \$6,667 Missouri Southern State University
- \$6,496 Missouri Western State University
- \$5,928 Montana State University-Billings
- \$5,593 University of Arkansas-Fort Smith
- \$5,253 Dixie State University



Peer Institutions Instructional Expenses per FTE Enrollment

- \$13,562 CUNY Medgar Evers College
- \$13,271 Pennsylvania College of Technology
- \$9,466 SUNY College of Technology at Canton
- \$8,698 Missouri Western State University
- \$7,964 Southern Oregon University
- \$7,895 Sonoma State University
- \$7,376 Montana State University-Billings
- \$7,183 Austin Peay State University
- \$6,543 Missouri Southern State University
- \$5,860 University of Arkansas-Fort Smith
- \$4,771 Dixie State University



Thank You!

Questions?

