USHE Non-Dedicated Capital Development Process Overview FY 2020-21

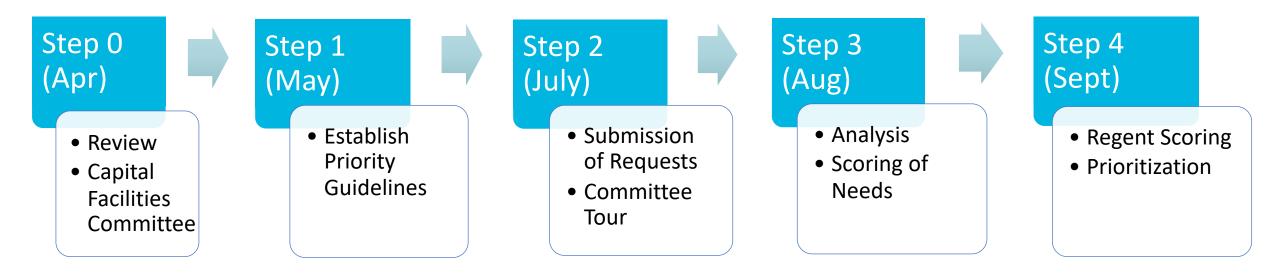
FFFFFFFFFFFF

Utah State Board of Regents

September 12, 2019



USHE Capital Prioritization Process



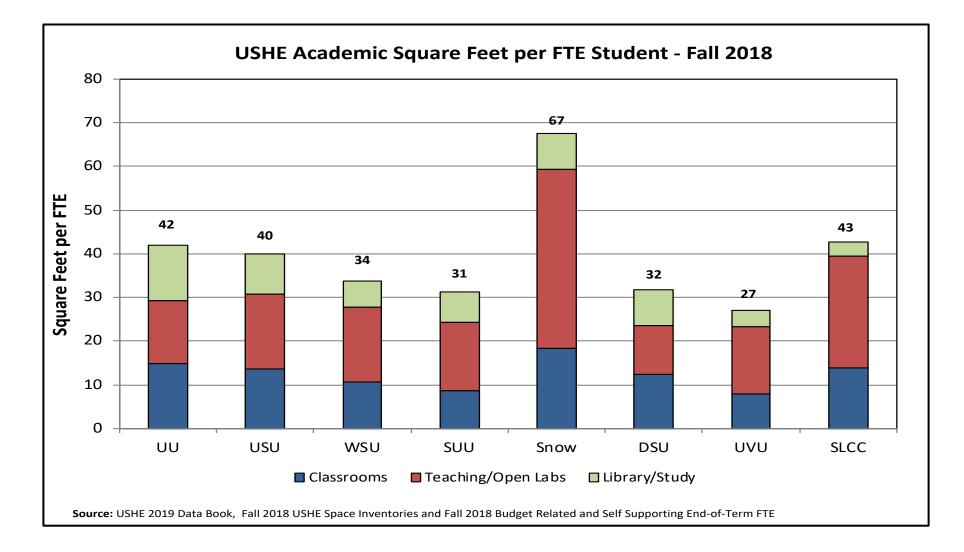
Phases of Regent Capital Scoring

		Project Points				Regent Points		Ranking
Instit-		Space	Utiliz-	Facility			Discret	
ution	Project Name	Need	ation	Condition	Total	Criteria	-ionary	Тор 3
	Points Possible	50	15	15	80	10	15	
SUU	Academic Classroom Building	23	15	0	38	8		
UU	Applied Sciences Building	7	12	10	29	8		
USU	Mehdi Heravi Global Teaching/ Learning	5	13	0	18	8		
UVU	STEM/ Engineering Building	3	15	0	18	8		
Snow	Center for Rural Studies/Community Dev	0	12	3	15	8		
SLCC	Herriman Campus Juniper Building	0	14	0	14	8		

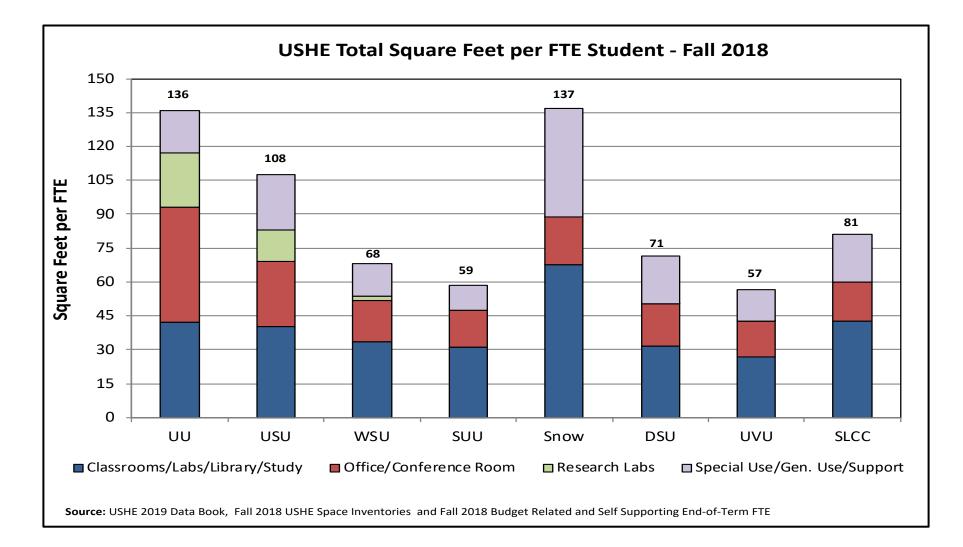
Phase I: Quantitative Scoring

Phase II:Phase III:Phase IV:CriteriaCapitalFullScoringCmte.BoardFull BoardFull

USHE Academic Space per FTE



USHE Total Square Feet per FTE



Prior Legislative Funding



Snow New Science Building \$19,937,000 2015 \$ 4,724,600 2016 Completed

SLCC Westpointe CTE \$42,590,500 2016 Completed









USU **Biological Sciences** \$28,000,000 2016 2017 \$10,000,000 Completed

WSU Lindquist Hall 2017 \$14,000,000 \$15,940,000 2018 Completed





Bio. Natural Resources \$23,000,000 2018

Under Construction

DSU Science Building \$50,000,000 2019

Under Construction

WSU Noorda Engineering \$50,000,000 2019

Under Construction

UVU **Business Building** \$50,000,000 2019

Under Construction

SUU New Business Building \$8,000,000 Completed

UVU Performing Arts Building \$22,000,000 2016 \$10,000,000 2017 Completed

2016





DSU Human Performance \$ 8,000,000 2017 \$17,000,000 2018 Partial Completion

UofU Medical Ed. and Discovery \$ 5,000,000 2017 \$45,000,000 2018 **Under Construction**





Regent Criteria Scoring

Strategic Objective	Regent Criteria	Possible Points	Regent Score
Completion	The project will improve timely completion of students graduating with degrees and certificates.	2	
Capacity	The project will improve space utilization through the elimination of space and equipment that is functionally obsolete or will improve institutional capacity to serve growing student populations.	3	
Affordability	The project is cost effective and an efficient use of resources	3	
Workforce	The project addresses a time-sensitive emerging opportunity to enhance state or regional workforce needs.	2	

Updated Construction Estimates

Project Cost Estimates				Project Space - Gross Sq. Ft.			
Inst.	State Funds	Other Funds	Total Project Cost	O&M Funds	New	Renovated	Demolished
UU	\$60,000,000	\$24,560,663	\$84,560,663	\$646,500	100,000	40,729	53,863
USU	\$14,500,000	\$2,500,000	\$17,000,000	\$332,113	38,429	0	0
SUU	\$43,013,748	\$2,000,000	\$45,013,748	\$806 <i>,</i> 400	90,000	0	0
Snow	\$21,322,391	\$735,000	\$22,057,391	\$403,314	45,030	0	13,895
UVU	\$87,998,388	\$0	\$87,998,388	\$1,257,000	162,500	0	0
SLCC	\$32,674,843	\$24,400,000	\$57,074,843	\$1,026,500	90,000	0	0