




FY21 Budget Request

PRESIDENT ASTRID S. TUMINEZ



Maps and Breakfast Bars

FIRST DAY OF SCHOOL

MISSION STATEMENT

Utah Valley University is an integrated university and community college that educates every student for success in work and life through excellence in engaged teaching, services, and scholarship.

NCLUDE

STUDENT SUCCESS 5

m Z

UVU's FY21 Budget Request

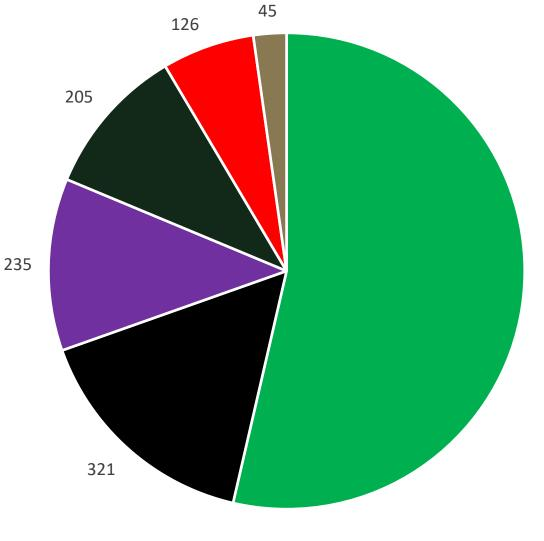
Performance Funding Priorities	Tax Fund Request
Faculty & Staff to Support Enrollment Growth	\$1,312,000
Retention and Complete Analytics and Interventions	\$1,226,300
Flexible Educational Offerings for Timely Completion	\$1,195,000
Engineering Tech, Information Tech, and Computer Science Program Expansions	\$919,000
Cybersecurity Infrastructure	\$753,000
Total Funds Requested	\$5,405,300

1. Faculty & Staff to Support Enrollment Growth: \$1,312,000

Faculty and staff to support expanded capacity in high demand courses and programs to ensure students can begin and complete their programs of study. In 2018-19, UVU served over 50% of Utah Resident Student FTE growth.

Include | Achieve

Utah Resident FTE Student Growth 2018-19



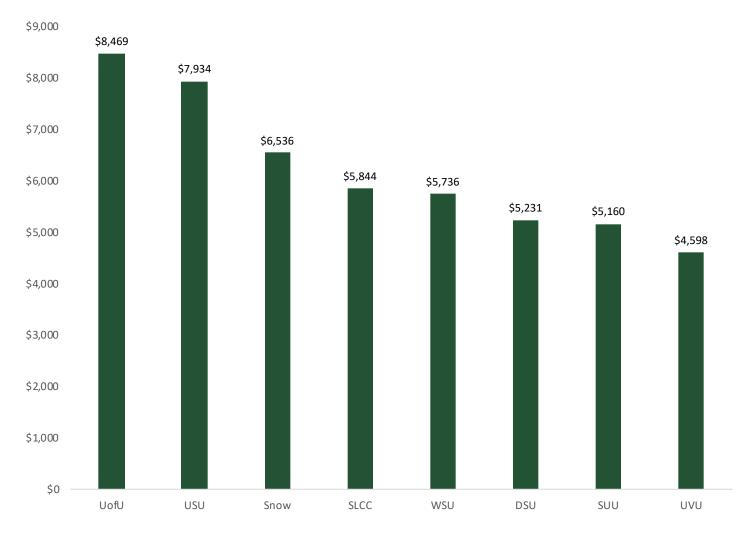
■ UVU ■ SUU ■ WSU ■ USU ■ UU ■ DSU



Faculty & Staff to Support Enrollment Growth: \$1,312,000

Growth funding is particularly critical for UVU as UVU continues to receive the least amount of tax funds per student FTE within USHE while educating the largest portion of new Utah students.

2017-18 Tax Funds Per Student FTE



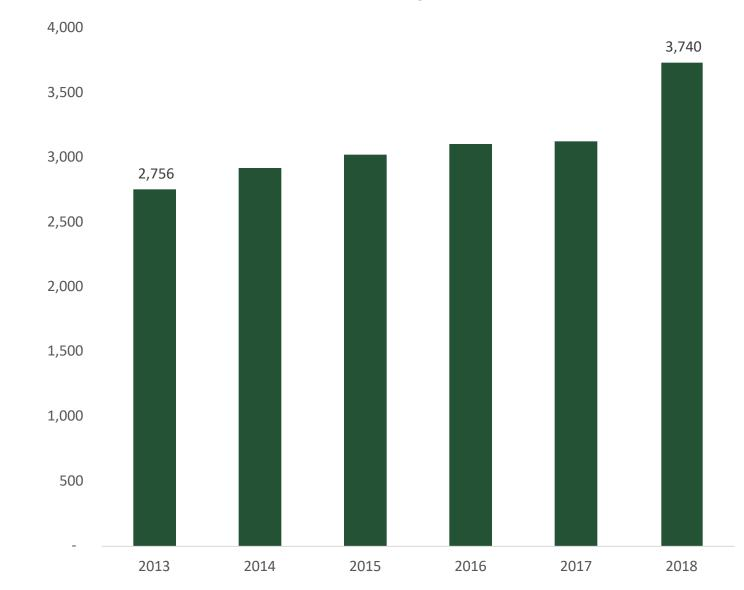
Include | Achieve

Faculty & Staff to Support Enrollment Growth: \$1,312,000

Growth funding builds on UVU's success in producing graduates in 4- and 5-star market demand programs.

Include | Achieve

Degrees and Certificates Awarded in 4- and 5-star Market Demand Programs

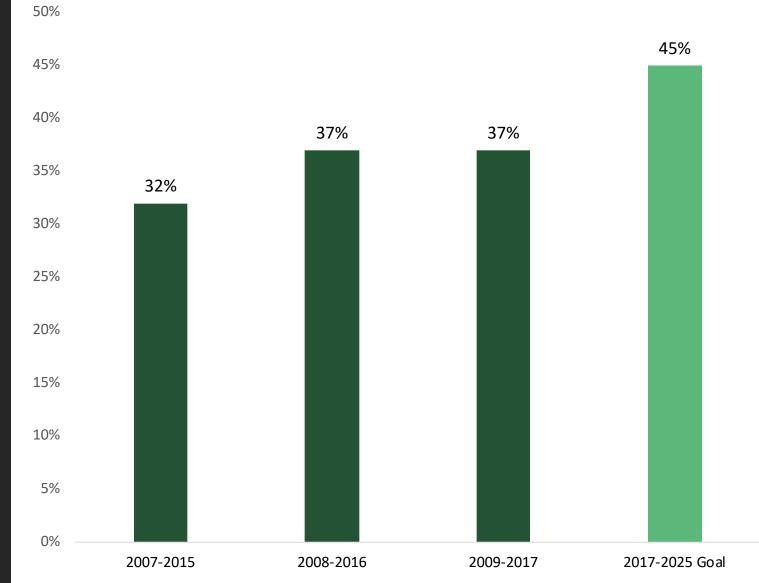


2. Retention andCompletion Analyticsand Interventions:\$1,226,300

Remove barriers to persistence and completion, leverage data analytics, and provide student support interventions. Supports achievement of UVU's 2025 Outcomes Measure Goal.

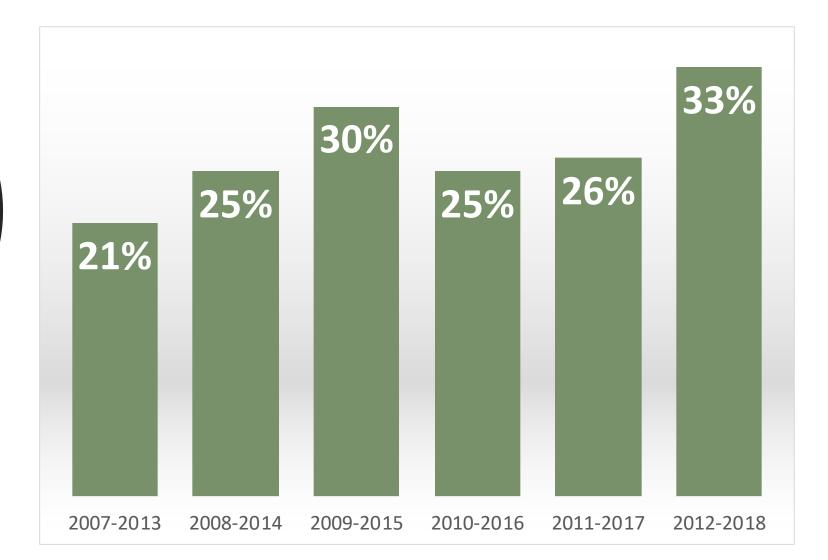
Achieve | Exceptional Results

Outcomes Measure Awards Granted Within Eight Years of Enrollment



UVU Graduation Rate History

(IPEDS—first-time, full-time, bachelor degree seeking students completing within 6 years)



UVU's graduation rate has increased by 12 percentage points with a 7 percentage point increase in the most recent measurement period.

COMPLETION PLAN 2.0

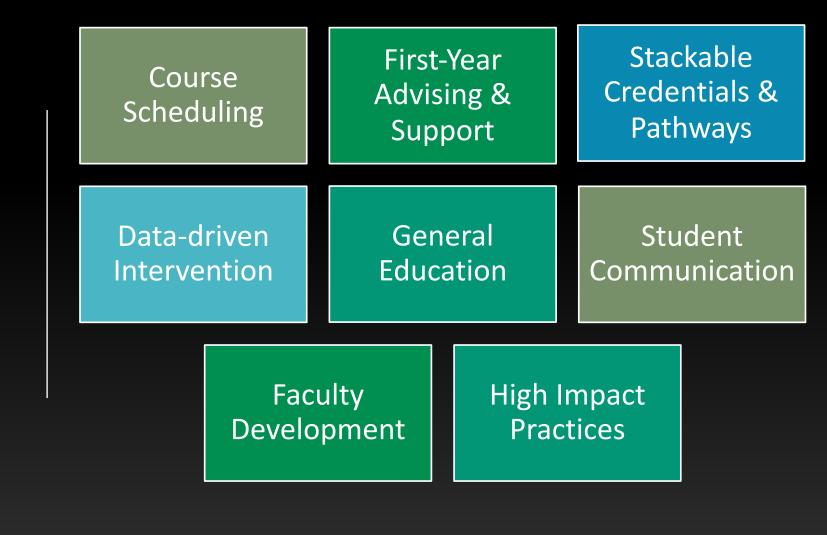
(2019-2022)

NCLUDE

STUDENT

SUCCESS

ENGAGE

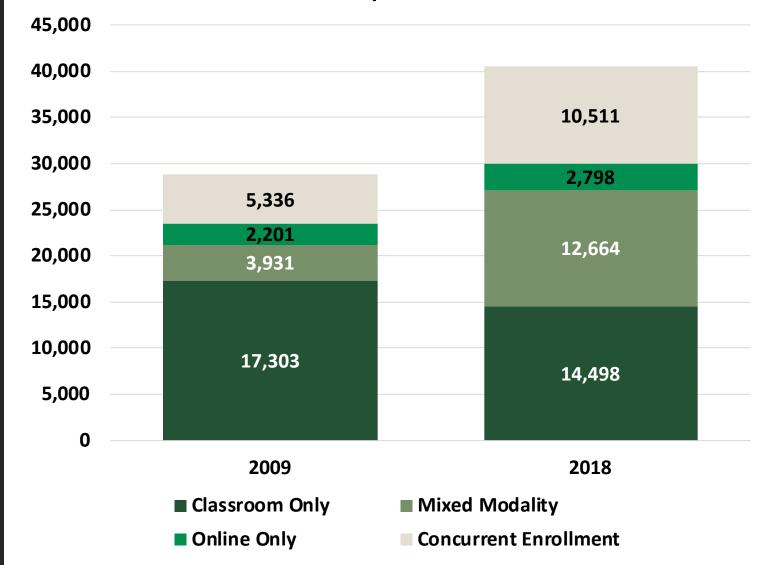


3. Flexible EducationalOfferings for TimelyCompletion:\$1,195,000

Strategic Initiative to better provide courses to students when they need them. UVU has dramatically expanded its mixed-modality enrollment through hybrid courses and significantly more students are enrolled simultaneously in online and face-to-face courses.

Include | Achieve

Fall Headcount by Instructional Modalities, 2009 compared to 2018



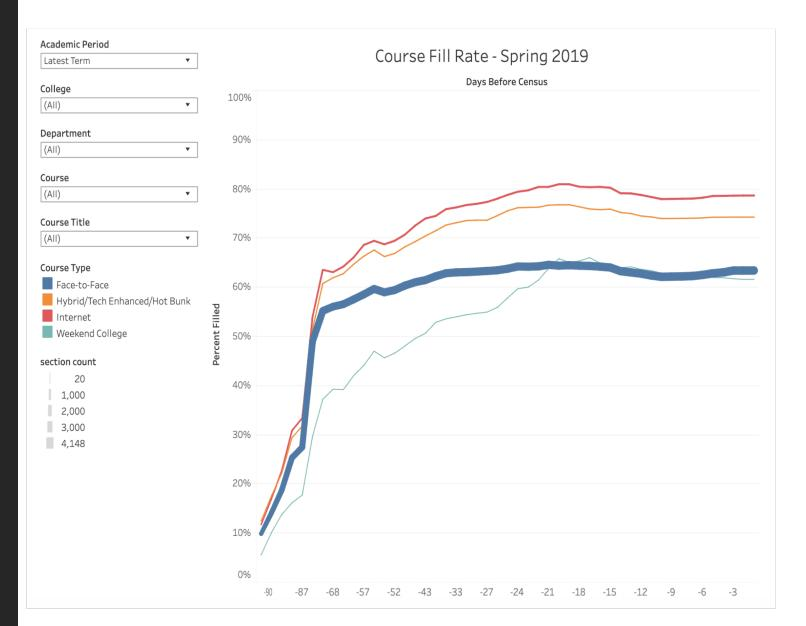
Flexible Educational Offerings for Timely Completion: \$1,195,000

Students enrolled in mixed modality have a 10 percentage point higher retention rate

- Increase percent of students enrolled in mixed modality (online & face-toface/hybrid) from 24% to 35%
- Offer Top 25 enrolled courses at the lower and upper division level in each school/college
- Increase percent of online sections from 13% to 20%

Include | Achieve

UVU Students Want Online Courses!



4. Engineering Technology,Information Technology &Computer ScienceProgram Expansions:\$919,000

Implement an additional Electrical Automation/Robotics Technology cohort; hire faculty to expand courses in data analytics, machine learning, and artificial intelligence to meet workforce demands in the 21st century.

Achieve | Exceptional Results



5. Cybersecurity Infrastructure: \$753,000

Provide ongoing resources to protect UVU and its students, faculty, and staff from aggressive global cybersecurity threats.



Exceptional Accountability



UVU: A Place for You

Include | Engage | Achieve