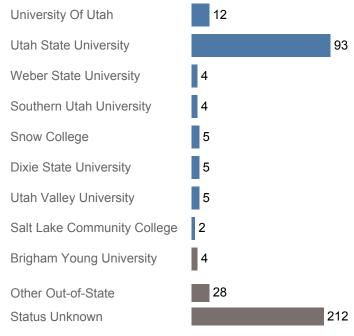


District

State

# Utah System of Higher Education (USHE) High School Feedback Report **High School Graduating Class of 2017 Logan City District**

# First Year Enrollments (2017-2018)



May include individual student enrollments at multiple institutions.

## High School Graduates, Scholarships, and ACT

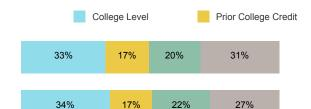
	District	State
Graduates	372	40,099
% Enrolled 1st Year	43.0%	45.5%
Applied for Regents' Scholarship	57	5,522
Awarded Regents' Scholarship	35	3,774
Avg ACT Composite Score	20	21
Took ACT Test	353	37,614
% ACT College Math Ready (≥ 22)	38.2%	38.7%
% ACT College English Ready (≥ 18)	54.1%	61.2%

#### **USHE Student Information**

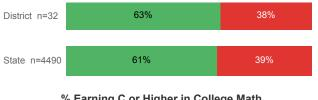
	District	State
Enrolled 1st Year	131	15,360
Avg. 1st Year GPA	2.84	2.62
% Pell Eligible	47.3%	34.1%
% Returned Spring Semester	90.2%	80.5%
% with 30 Credits 1st Year	38.2%	27.6%
Avg ACT Composite Score	22	22
Took ACT Test	131	15,180
% ACT College Math Ready (≥ 22)	55.0%	48.1%
% ACT College English Ready (≥ 18)	71.0%	74.7%

## **College Performance Measures for USHE Students**

## Students Taking Math by Highest Level Attempted



## % Earning C or Higher in Remedial Math

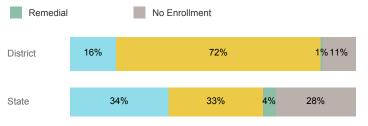


#### % Earning C or Higher in College Math



#### For additional information regarding this report, its source data, and the reported measures, please consult the accompanying data definitions.

## Students Taking English by Highest Level Attempted



#### % Earning C or Higher in Remedial English



#### % Earning C or Higher in College English

