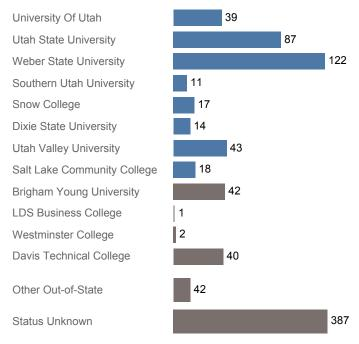


# Utah System of Higher Education (USHE) High School Feedback Report High School Graduating Class of 2017 Davis High, Davis District

### First Year Enrollments (2017-2018)



May include individual student enrollments at multiple institutions.

#### High School Graduates, Scholarships, and ACT

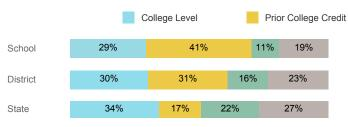
	School	District	State
Graduates	840	4,719	40,099
% Enrolled 1st Year	54.0%	49.1%	45.5%
Applied for Regents' Scholarship	188	681	5,522
Awarded Regents' Scholarship	158	515	3,774
Avg. ACT Composite Score	24	22	21
Took ACT Test	826	4,500	37,614
% ACT College Math Ready (≥ 22)	61.6%	46.8%	38.7%
% ACT College English Ready (≥ 18)	78.2%	68.4%	61.2%

#### **USHE Student Information**

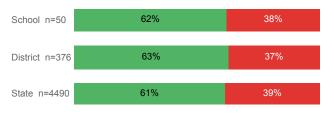
	School	District	State
Enrolled 1st Year	350	1,841	15,360
Avg. 1st Year GPA	2.93	2.77	2.62
% Pell Eligible	16.9%	24.1%	34.1%
% Returned Spring Semester	85.6%	82.5%	80.5%
% with 30 Credits 1st Year	33.7%	28.6%	27.6%
Avg. ACT Composite Score	24	23	22
Took ACT Test	350	1,832	15,180
% ACT College Math Ready (≥ 22)	64.6%	54.6%	48.1%
% ACT College English Ready (≥ 18)	86.6%	79.4%	74.7%

## **College Performance Measures for USHE Students**

## Students Taking Math by Highest Level Attempted



### % Earning C or Higher in Remedial Math (≤ 1010)

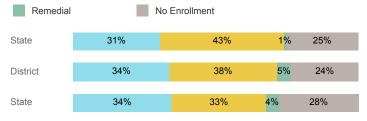


### % Earning C or Higher in College Math (≥ 1030)



For additional information regarding this report, its source data, and the reported measures, please consult the accompanying data definitions.

## Students Taking English by Highest Level Attempted



### % Earning C or Higher in Remedial English (< 1000)



### % Earning C or Higher in College English (≥ 1010)

