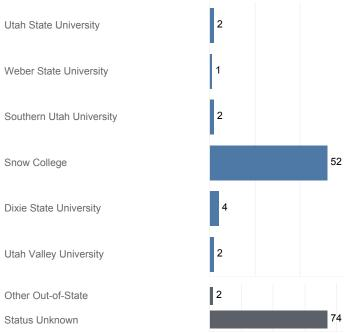


Utah System of Higher Education (USHE) High School Feedback Report High School Graduating Class of 2016 Manti High, South Sanpete District School District

Fall 2016 Enrollments



High School Graduates, Scholarships, and ACT

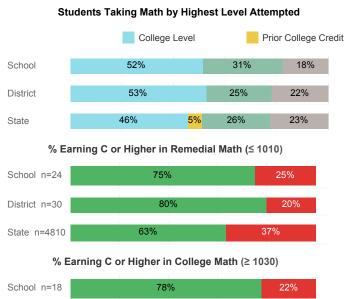
| | School | District | State |
|------------------------------------|--------|----------|--------|
| Graduates | 137 | 218 | 38,326 |
| % Enrolled Fall 2016 | 46.0% | 40.4% | 41.0% |
| Applied for Regents' Scholarship | 24 | 39 | 4,690 |
| Awarded Regents' Scholarship | 18 | 29 | 3,245 |
| Avg. ACT Composite Score | 20 | 20 | 21 |
| Took ACT Test | 127 | 204 | 35,851 |
| % ACT College Math Ready (≥ 22) | 43.3% | 35.8% | 38.1% |
| % ACT College English Ready (≥ 18) | 59.1% | 56.9% | 61.7% |

USHE Student Information

| | School | District | State |
|------------------------------------|--------|----------|--------|
| Number Enrolled Fall | 62 | 87 | 13,374 |
| Avg. Fall Semester GPA | 3.08 | 3.00 | 2.71 |
| % Pell Eligible | 61.3% | 55.2% | 32.0% |
| % Returned Spring Semester | 79.0% | 77.0% | 79.8% |
| % with 30 Credits 1st Year | 30.6% | 33.3% | 27.6% |
| Avg. ACT Composite Score | 20 | 20 | 22 |
| Took ACT Test | 61 | 87 | 13,255 |
| % ACT College Math Ready (≥ 22) | 38.7% | 37.9% | 47.0% |
| % ACT College English Ready (≥ 18) | 64.5% | 67.8% | 75.0% |

College Performance Measures for USHE Students

State n=4616



81%

72%

For additional information regarding this report, its source data, and the

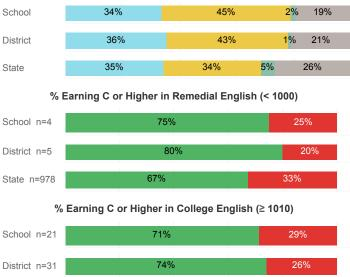
reported measures, please consult the accompanying data definitions.

District n=27

State n=4800

Remedial No Enrollment

Students Taking English by Highest Level Attempted



77%

Prepared by Utah System of Higher Education higheredutah.org Published Nov. 2017.

23%

May include individual student enrollments at multiple institutions.

28%